

# St Ambrose High School

# Understanding Music NATIONAL 5

# **Revision Booklet**



#### **Helpful Websites**

Type the following into Google and click the first result:

# **NQMusic**

## Also try

Learn Listening Online and Music Listening Revision

## Important concepts you need to know

<u>Homophonic</u> – <u>Texture</u> - all parts move at same time or melody with accompaniment – same rhythms at the same time.

<u>Polyphonic</u> – <u>Texture</u> 2 or more parts with different rhythms - weave independently of each other. Like <u>Contrapuntal</u>

**<u>Legato</u>** – Notes played smoothly

**Staccato** – Notes played short and detached

Ostinato/Riff - Repeated pattern of notes over and over

**Sequence** – Pattern of notes repeated higher or lower

**Repetition** – Musical idea heard more than once.

<u>Imitation</u> –The melody is immediately copied in another part.

**Unison** – Same notes at the same time.

<u>Harmony</u> – Different notes at the same time.

<u>Anacrusis</u> – Tune starts before the first beat of the bar. Think "happy" in happy birthday.

<u>Syncopation</u> – Strongly accented notes playing off or against the beat. Will sound more jumpy.

<u>Symphony</u> – Piece for whole orchestra, no main solo instrument.

<u>Concerto</u> — Piece for **soloist** and orchestra <u>Cadenza</u> — passage for soloist to show off, sounds made up — improvised. <u>A capella</u> – Unaccompanied – no accompanying instruments.

Melismatic – More than one note per syllable.

**Syllabic** – **One** note per syllable.

<u>Major</u> – Happy, positive sounding.

**Minor** – Sad, scary, tense sounding.

<u>Atonal</u> – Not major or minor – uses dissonance – doesn't sound nice.

**Forms** - **Binary** – 2 sections – A & B **Ternary** – 3 sections A B A

**Rondo** – Lots of sections with A repeated eg. A – B – A – C–A – D

<u>Theme & Variations</u> – Main theme is played and then changed in a different way each variation eg. put into minor key, notes added to tune, different beats in a bar.

Minuet & Trio - dance with 3 beats in a bar.

<u>Alberti bass</u> - Broken chords played by the left hand on the piano. Low - high – middle – high.

**Walking Bass** – Notes move on every beat.

<u>Ground Bass</u> - A theme in the bass which is repeated many times while the higher parts change.

**Broken chord** – Notes of the chord played separately.

**Vamp** – Boom cha accompaniment. Bass note then chord.

<u>Simple time</u> – Each beat splits into 2 equal parts – TAN-GO

<u>Compound time</u> — Each beat splits into 3 equal parts — JIGG-I-TY.

<u>Aria</u> – Main song in an opera. Shows off the singers ability-tuneful.

**Cadence** – Last 2 chords in a phrase.

Perfect Cadence = sounds finished

<u>Imperfect Cadence</u> = sounds unfinished.

Tierce De Picardi – Minor piece last chord major.

<u>Pedal</u> – <u>Low</u> note held on or repeated while other parts change.

<u>Inverted Pedal</u> - <u>High</u> note held on/repeated while other parts change

**Modulation** – Change of key.

## **Voices – Highest to lowest**





## <u>TEMPOS – SPEEDS</u>

Tempo	Meaning
<u>Allegro</u>	<u>Fast</u>
<u>Moderato</u>	Moderate tempo
<u>Andante</u>	Walking Pace
<u>Adagio</u>	Slow
Accelerando	getting faster
Rallentando	getting slower
Rubato	robbed time – speeding up or slowing down to suit the mood of the piece.

## **DYNAMICS – LOUDS & QUIETS**

Dynamic	Italian	English meaning
pp	Pianissimo	very quiet
p	Piano	quiet
mp	Mezzo-piano	moderately quiet
mf	Mezzo-forte	moderately loud
f	Forte	loudly
ff	Fortissimo	very loudly
cresc.	Crescendo	Gradually getting louder
dim.	Diminuendo	Gradually getting softer

# **Instruments & Related Concepts**

<u>Strings</u>	Concepts/P	laying Techn	<u>ique</u>
Violin Viola	<u>Arco</u> - Bow Pizzicato -	ed Plucked	
Cello			
Double Bass			
Harp / Clarsach			
<u>Woodwind</u>			
Piccolo	<u>Blown</u> - Air is b	lown through	
Flute	instrur	ment to produce s	ound
Oboe Clarinet			
Bassoon	Flutter Tonguin	ng - Rolling your Rs	s while
		blowing a r	
Saxophone			
(not in orcnestra)			
<u>Brass</u>			
Trumpet	Con Sordino	- Muted - creating	ng a different
French Horn	<u></u>	sound than no	_
Trombone		expected.	
Tuba ————————————————————————————————————			
<u>Percussion</u>		<b>Untuned Per</b>	<u>cussion</u>
<b>Tuned Percussion</b>		Snare Drum	Bodhran
		Drum-kit	Bongo Drums
Xylophone(wooden)		Cow Bell	Guiro
Glockenspiel(metal)			Castanets
· ·			Tambourine
' '		mangle	
Saxophone (not in orchestra)  Brass  Trumpet French Horn Trombone Tuba  Percussion  Tuned Percussion  Xylophone(wooden)	Con Sordino	- <u>Muted</u> - creating sound than not expected.  Untuned Personal Snare Drum Drum-kit	note.  Ing a different rmally.  Cussion  Bodhran  Bongo Drums  Guiro

#### **Musical Groups / STYLES**

Orchestra - Strings, Brass, Woodwind, Percussion

Brass Band - Brass & Percussion

<u>Wind Band</u> - Brass, Woodwind, Percussion

Folk Group - Fiddle, Guitar, Vocals, Accordion,

Whistle, Bass, Flute, Drum kit, Bodhran

Scottish dance band - fiddle, accordion, piano, drums.
 Celtic Rock - Mixes folk music with rock music.

Reggae - Off beat guitar, vocals, drums, organ, bass.
 Impressionist - Sounds dreamy or blurry. Whole tone scale.

<u>Minimalist</u> - Simple and repetitive ostinatos.

Ragtime - Piano. Syncopated melody & vamp accomp.
 Blues - Jazz style, developed from black American

folk songs. Tells a story. Flattened notes.

**Swing** - A jazz style performed by a big band.

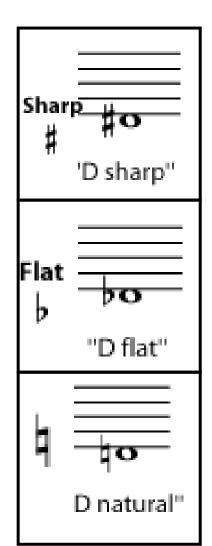
#### **Scottish Music**

Dance	Speed	Beats	Other features
Waltz	Medium	3	Only dance with 3 beats
Jig	Fast	2 – 6/8 time	STRAWBERRY, compound time,
Reel	Fast	4	TANGO, simple time, flowing
Strathspey	Medium	4	Jumpy, Scotch Snap
March	Marching speed	2 or 4	Steady, strong pulse.

Song	Who?	Where/About?	Accomp?	Other?
Waulking Song	Women	At work	No	Beating sound
Bothy Ballad	Men	Farm work	Usually no	Tells story
Gaelic Psalm	Both	<b>Church</b> North Scotland	No	In Gaelic, Call & Response, not nice.
Mouth Music	Both	Nonsense made up Gaelic words	Maybe	Imitating melody of bagpipes
Scots Ballad	Both	Telling story	Maybe	Lots of verses and chorus,

# **Literacy Tips**

	Name	Length (beats)
O	Semibreve	4
0.	Dotted Minim	3
0	Minim	2
	<b>Dotted Crotchet</b>	1 + 1/2
	Crotchet	1
<b>.</b>	<b>Dotted Quaver</b>	3/4
	Quaver	1/2
	Semiquaver	1/4



## **Key Signatures**



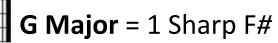
**C Major** = 0 sharps or flats

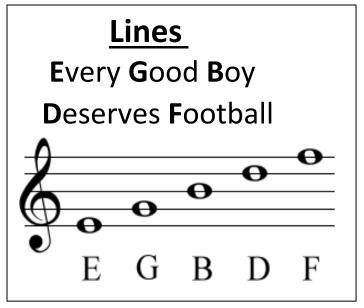
A Minor = 0 sharps or flats

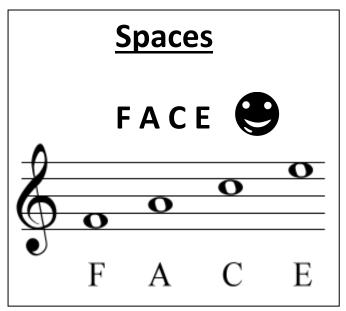
But G#s in music.


**F Major** = 1 flat B*b* 



















**<u>Time Signatures</u>** – go right at the beginning of the first line – beside the treble clef.

2 = 2 crotchet beats per bar 3 = 3 crotchet beats per bar Simple time

Simple time

**4** = 4 crotchet beats per bar 4 Simple time

6 = 2 dotted crotchet beats per bar- Compound Time

Melody Harmony	Rhythm Tempo	Instruments and how they are used	Dynamics
Repetition Sequence Imitation Modulation Chords/ Discords Broken Chords Suspensions Scales: Major/Minor, Chromatic, Pentatonic Question & Answer Glissando Homophonic/ Polyphonic Ornaments: trill, grace notes Legato /Staccato Unison/Harmony Pedal Melismatic/ Syllabic	Syncopation Repetition Ostinato Anacrusis Beats in a bar / Time Signature: 2/4, 3/4, 4/4, Simple Time 6/8 – Compound Time Speed: Allegro – Fast Adagio – Slow Andante – walking pace Moderato – moderate Speed Changes: Accelerando – faster Rallentando – slower Rubato – with freedom Dotted Rhythms Scotch Snap	Brass – Trumpet, French Horn, Trombone, Tuba Woodwind – Piccolo, Flute, Oboe, Clarinet, Bassoon, Saxophone, Recorder Strings – Violin, Viola, Cello, Double Bass, Harp Percussion – Xylophone, Glockenspiel, Timpani, Triangle, Snare Drum, Drumkit, Bass Drum, Tambourine, Castanets Keyboard – Piano, Synthesizer, Harpsichord, Organ, Celeste Voices – Soprano, Mezzo Soprano, Alto, Counter Tenor, Tenor, Baritone, Bass Guitars – Electric, Acoustic, Bass, Banjo Solo, Melody, Countermelody Accompaniment, Chords, Broken Chords Glissando, Arpeggios Arco – bowed, Grace notes, ornaments Muted, Pizzicato - plucked Col Legno – wood of bow, Double Stopping Female: Soprano, Mezzo Soprano, Alto Male: Tenor, Baritone, Bass Countertenor – high like a woman. Solo; Accompaniment; Melody; Countermelody	pp – pianissimo – very quiet p – piano – quiet. mp – mezzo piano – moderately quiet. mf – mezzo forte – moderately loud. f – forte – loud. ff – fortissimo – very loud  Changes of dynamic crescendo – getting louder diminuendo – getting quieter.

# **Categories**

**TONALITY** 

MAJOR MINOR ATONAL

**STRUCTURE** 

BINARY FORM TERNARY FORM RONDO FORM

THEME & VARIATION STROPHIC

**TEXTURE** 

HOMOPHONIC POLYPHONIC/CONRAPUNTAL

**PERIODS OF MUSIC** 

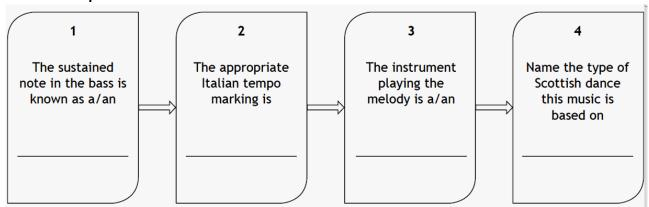
BAROQUE CLASSICAL ROMANTIC MODERN

### National 5 - Understanding Music Paper LAYOUT

**Question 1a-f - 6 Marks**: **Multiple Choice** with a few "write the word" questions.

#### **Question 2:** Box question (musical map) - 4 Marks


4 numbered boxes. Voice says the number over the music & you must answer the question in the related box when the number is said.



#### **Question 3: Literacy Question – 6 Marks**

Eg. Name the **key** of this piece, insert the **time signature**, insert **missing notes**, insert repeat sign, identify octave leaps, write dynamics, write

tempo marks.



#### **Question 4: Multiple Choice – 8 Marks**

#### **Question 5: - 4 Marks**

Tick one box from each section.

		Tick	
	Flute		Tick one box
Solo instrument	Bagpipes		from this
	Clarsach		selection
	Pan pipes		Tick one box
Accompanying instrument	Trombone		from this
	Acoustic guitar		selection
	Strathspey		Tick one box
Scottish dance	Waltz		from this
	Reel		selection
Tempo	Allegro		Tick one box
	Adagio		from this
	Rallentando		selection

#### Question 6: Fill in the missing words – 3 Marks

There are	beats in each bar.	
A small group of instrum accompaniment.	nents from the	family join in the
The excerpt is in	form.	
Here is the music for the	e first time.	
Here is the music for the second time.		

**Question 7: - 4 Marks - Reason Question**: Multiple choice plus write reason for answer.

**Question 8: - 5 Marks** Write about the prominent features you hear in the music.

**Fill out this box** then transfer it to the lines on the next page.

rhythm/tempo	
melody/harmony	
Instruments/voices and how they are used	
dynamics	